




System S 3 Exposed grid, demountable









System S 3 Exposed grid, demountable

Technical Data

Product line: OWAcoustic® premium

OWAcoustic® smart OWAdeco® Technical Data on request.

Dimensions:

600 x 600 mm 625 x 625 mm

600 x 1200 mm 625 x 1250 mm

Widths: 300, 312,5, 400 mm

Lengths: 1200, 1250, 2000*, 2500* mm

* only conditionally demountable

Other sizes available on request. Subject to minimum quantities and surcharges. See OWAcoustic® Price list.

Thickness:

approx. 15 mm and 20 mm

Building class:

A2-s1,d0 to EN 13501-1

Edge detail:

3

Metal suspension:

All sections are zinc galvanized and exposed faces white painted. For further details and colours see OWA Price list.

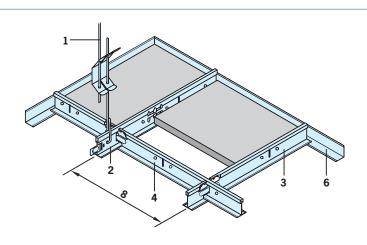
Suspension depth:

Minimum suspension depth 75 - 100 mm (from underside of soffit). For ease of panel removal 120 mm recommended.

Fire protection:

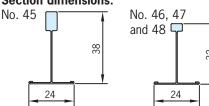
See OWA brochure No. 500

Suspension system:

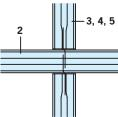


- **1** Hanger No. 12/.../...
- 2 Main tee No. 45, slots at 100 or 156,25 mm centres
- 3 Cross tee No. 46
- 4 Cross tee No. 47
- **5** Cross tee No. 48
- 6 Wall angle No. 50 G
- **7** Shadow wall angle No. 56
- 8 Module distance

Section dimensions:

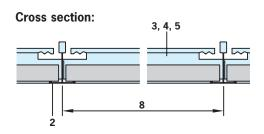


Construction:



The cross tees have connection tabs on each end, 2 cross tee sections are inserted into each slot in the main tee section but care must be taken to insert the tabs

correctly so that the tees are in correct alignment. The ends of the main tee sections have offset connectors which will lock when engaged.



OWAcoustic® smart

OWA deco®

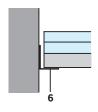
OWAconstruct®

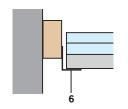
System S 3 Exposed grid, demountable

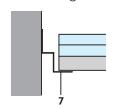


Wall perimeters:

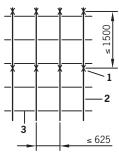
For other examples of wall perimeters and installation see OWA-Installation guide 801.



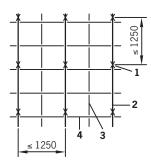




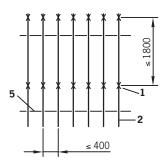
Installation examples:



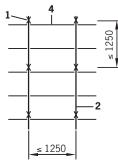




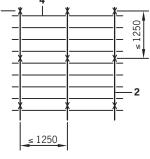
Module 600 x 600 mm



Module 400 x 2000 mm



Module 600 x 1200 mm



Module 300 x 1200 mm

Lighting:

OWA can supply compatible lighting fixtures for this system.

Type: OWA-Lex

OWA-Terra OWA-Opta

Sizes: 600 x 600 mm

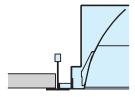
625 x 625 mm 312,5 x 1250 mm

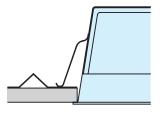
For details of radiance, installation and fire protection see OWA brochure No. 630.

Downlights:

OWA can supply suitable downlights for this system.

For details of radiance, installation and fire protection see OWA brochure No. 632.







OWAcoustic® smart

OWA deco®

OWAconstruct®



Material quantities per m² (Standard sizes):

No.	Description	600 x 600 mm	625 x 625 mm	625 x 625 mm*	600 x 1200 mm	625 x 1250 mm	300 x 1200 mm	312,5 x 1250 mm	400 x 2000 mm	
12//	Hanger	0.7 pce	0.7 pce	1.1 pcs	0.7 pce	0.7 pce	0.7 pce	0.7 pce	1.4 pcs	
45	Main tee	0.83 m	0.8 m	1.6 m	0.83 m	0.8 m	0.83 m	0.83 m	2.5 m	
46	Cross tee	0.83 m	0.8 m	1.6 m	_	_	_	_	_	
47	Cross tee	1.66 m	1.6 m	_	1.66 m	1.6 m	3.33 m	3.2 m	_	
48	Cross tee	_	_	_	_	_	_	_	0.5 m	
50 G	Wall angle	Dependent on room size and shape								

^{*} Installed with main tee centres (≤ 625 mm)

Weight:

Suspension system	1.25 kg/m ²	1.2 kg/m ²	1.22 kg/m ²	0.94 kg/m ²	0.88 kg/m ²	1.54 kg/m²	1.48 kg/m²	1.16 kg/m²
Tiles 15 mm, A2-s1,d0	4.5 kg/m ²	4.5 kg/m ²	4.5 kg/m ²	4.5 kg/m ²	4.5 kg/m ²	4.5 kg/m ²	4.5 kg/m ²	4.5 kg/m ²

For special situations, for example addition of wool overlays, light fittings, cold roofs, high humidity and open areas etc., see OWA-Installation guide No. 801. For fire protecting ceilings, the distances between main tee and sections and suspension points must comply with the validated test certificates, see leaflet No. 500.

System description:

Exposed grid demountable OWAcoustic-System S 3 (Lay-in)

Quality Statement

OWAcoustic-Mineral wool panels are free from harmful materials such as asbestos and formaldehyde. A statement from the German institute for Building Technology is available. The mineral wool used in these panels is biodegradable. The criterions of the zero-ranking as a carcinogenic material in the chemical prohibition ordinance (§ 1 appendix) section 23 bio-persistent fibres is complied with and therefore carries the "RAL-Seal of mineral wool" guarantees.

Construction description: In OWA-System leaflet S 3 and OWA-Installation guide.

Construction components:

OWAconstruct® Hanger No. 12/.../2. OWAconstruct® Main tee No. 45. OWAconstruct® Cross tee No. 46, 47, 48. OWAconstruct® Wall angle No. 50 G.

Guarantee and liability

All system relevant data and statements correspond to the current technology. They assume the exclusive application of OWA products and system components, the interdependent behaviour of which is confirmed by internal and external testing. When they are used in combination with non OWA products and system components any warranties or guarantees are invalidated and liability will not be accepted. OWA reserves the right to make any technical alterations to improve either product or system development. All goods are supplied in accordance with our general sale and delivery terms.



Odenwald Faserplattenwerk GmbH

Dr.-F.-A.-Freundt-Straße 3 63916 Amorbach

Telefon: +49 9373 2 01-0 Telefax: +49 9373 2 01-1 30 www.owa.de · E-Mail: info@owa.de